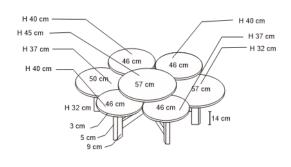
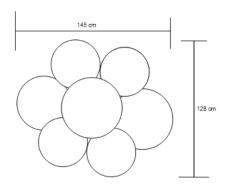
## **NIVEAU COFFEE TABLE**



Front View



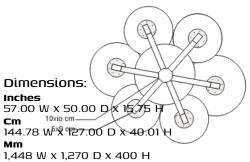
Top View







Base View



This multilevel coffee table design is characterized by an array of circular tabletop surfaces arranged at varying heights. Each surface is individually mantled in genuine light grey-color parchment, and set atop a base of solid wood, offering enhanced functionality and aesthetic appeal.

